Tree-Ring Dating of the Jean Hasbrouck House in New Paltz, New York

By

Edward R. Cook Paul J. Krusic William J. Callahan



Introduction

The Jean Hasbrouck house is one of the original houses built by the Hasbrouck family who founded the Village of New Paltz in 1677. It is one of six early colonial houses owned and operated as historic house museums by the Huguenot Historical Society, also located in New Paltz. The construction of the "Jean house" is thought to have begun as early as 1694, with its current configuration thought to have been finished by 1712. In 1714, Jean Hasbrouck died, leaving the house to his son. These dates derive from the analysis and interpretation of historical records. However, there is some uncertainty concerning the actual construction history of the Jean house that can not be resolved from the available historical information alone. For this reason, the Huguenot Historical Society arranged for Edward R. Cook, Paul J. Krusic, and William J. Callahan to conduct a dendrochronological study of the Jean house in order to establish a more precise construction history. This report describes the results of that study.

Methods

Dendrochronology is the science of dating and analyzing annual growth rings in trees. Its first significant application was in the archaeological dating of the ancient Indian pueblos of the southwestern United States (Douglass 1921, 1929). Andrew E. Douglass is considered the "father" of dendrochronology, and his numerous early publications concentrated on the application of tree-ring data for archaeological dating. Douglass established the connection between annual ring width variability and annual climate variability, which is responsible for the establishment of precisely dated wood material (Douglass 1909, 1920, 1928; Stokes and Smiley 1968; Fritts 1976; Cook and Kariukstis 1990). Since 1921, dendrochronological methods, first developed by Douglass, have been perfected and employed throughout North America, Europe, and much of the temperate forest zones of the globe (Edwards 1982; Heikkenen and Edwards 1983; Holmes 1983; Stahle and Wolfman 1985; Krusic and Cook 2001). In Europe, where the dating of buildings and artifacts is as much a profession as a science, the history of tree-ring dating is tremendous (Baillie 1982; Eckstein 1978; Eckstein 1984).

During the Spring of 2002, Edward R. Cook, Paul J. Krusic, and William J. Callahan visited the Jean Hasbrouck house and conducted the dendrochronological sampling that is the basis of this report. A total of 13 oak cores were collected from major timbers in all major sections of the basement. In addition, 14 pine samples were collected from selected attic timbers, and 3 pine samples were extracted from large exposed ceiling beams in the ground floor section of the house. Considerable care was taken to locate and take wood samples with bark (or wany) edges in order to determine the exact year in which the trees were cut. This provides the most precise estimate of the construction date of the house in question.

The wood core samples were processed following well-established methods of dendrochronology. They were taken to our Tree-Ring Lab where they were carefully glued onto grooved mounting sticks. The wood cores were than sanded to a high polish to reveal the annual tree rings clearly. The rings were than measured to a precision of ± 0.001 mm. The actual cross-dating procedure involved the use of a computer program called COFECHA (Holmes 1983), which uses a sliding correlation method to identify probable cross-dates between tree-ring series. Experience has shown that this method of cross-dating is superior to that based on the skeleton plot method (Stokes and Smiley 1968) for oaks growing in the northeastern United States. It is also very similar to the highly successful CROS program used by Irish dendrochronologists to cross-date European oak tree-ring series (Baillie 1982).

We used COFECHA to first establish internal or relative cross-dating among the house timbers. This step is critically important because it locks in the relative positions of the timbers with each other and indicates whether or not the dates of those specimens with outer bark rings are consistent. Having done this, we compared the internally cross-dated series with independently established tree-ring chronologies from old living trees and historical tree-ring material. All of the "dating masters" used are completely independent of the samples taken from the Jean house.

Results

The results of the dendrochronological sampling are summarized in three figures (A1-A3) contained in the **Appendix** of this report, with details on the dating of each timber given in **Tables 1** and **2**. **Figure A1** shows the oak dating results. Seven of the 13 oak timber samples could be confidently dated, with 6 having outer "cutting dates" of 1721 because of the clear presence of bark edges. The 1721 date comes from all four quadrants of the basement (see **Fig. A1**), which suggests only a single construction phase in the existing house. This result is contrary to the historical documentation noted in the **Introduction**, which suggested an earlier construction phase beginning around 1694 and the completion of the existing house in 1712. Given that Jean Hasbrouck died in 1714, the 1721 date also indicates that the existing house was probably built by his son, perhaps to accommodate an expanding family.

The 1721 construction date appears to contradict the earlier construction history derived from historical documents. However, one remaining tree-ring date from the basement suggests that the existing house was actually built on the site of a pre-existing structure. A fireplace lintel in the old hearth section of the basement (JH18; see **Fig. A1**) yielded an anomalously early outer date of 1677. Given the shaping applied to the oak timber used for the lintel, we can not be certain that 1677 is date when the tree was felled. However, the wood surface where the sample was taken appears to be reasonably close to an outer bark edge because of the probable existence of sapwood in the sample. Thus, we suggest that the fireplace lintel is the remaining part of a structure that was built before 1721, perhaps even in 1694 if the historical documentation is correct.

Interestingly, the remaining six undated basement oak timbers have distinctly different tree-ring characteristics, with fewer rings (average: 68 rings) and faster growth (average: 1.93 mm) compared to those that were successfully dated (average: 179 rings and 0.99 mm). However, five of the six undated timbers do cross-date amongst themselves, and they have a common, albeit unknown, cutting date because their bark-edge rings align perfectly. Given that these five undated timbers are located in three of the four quadrants of the basement along side the 1721 dated timbers (see **Fig. A1**), it is plausible that they were cut at the same time for that construction phase. However, the noted differences in growth rate and number of rings between the dated and undated timbers indicates that the latter trees were harvested from a different site with decidedly different growth conditions (say floodplain vs. upland), and the oak species may be different as well (say red oak vs. white oak). In any case, with only 68 annual rings on average from the undated oak timbers, it is extremely difficult to date them with any confidence.

The locations of the 14 attic and 3 ground floor pine samples are shown in **Figs. A2** and **A3**. The species of pine appears to be red pine, a very unusual species to be found now in the Hudson Valley. All of the pine samples were processed in the identical manner as the oak samples, and 10 out of 13 cross-dated amongst themselves with the outermost rings aligning to within ± 1 year in most cases. This indicates that the pines were cut around the same time for the construction of the Jean House. Unfortunately, none of the pine tree-ring series cross-dated with any existing conifer or oak dating masters, including four long conifer tree-ring chronologies from the nearby Shawangunk Mountains. This negative result clearly indicates that the pine species used in the Jean house (most likely

red pine) has a decidedly different growth pattern compared to all other tree species used for cross-dating, due perhaps to different site conditions or genetically different ways of responding to climate. Presently, no old living red pines are known to exist in the Hudson Valley, which limits our ability to further test the Jean house pines for cross-dating. However, given the very firm 1721 cutting date of the basement oaks, the upper levels of the house probably used pine timbers cut around the same time.

Figure 1 below shows the degree of cross-dating between the Jean house oak tree rings and a regional oak dating master based on a combination of living trees and historical tree-ring data. This is the best result among six completely independent dating masters used for dating the Jean house oak tree rings. The oak dating masters cover areas from eastern Massachusetts to northern Virginia. Yet, ALL six produced the same 1721 date with a statistical significance of less then 1 in 1000 (p<0.001). Therefore, there can be no doubt whatsoever concerning the validity of the 1721 cutting date for the Jean house basement oaks.

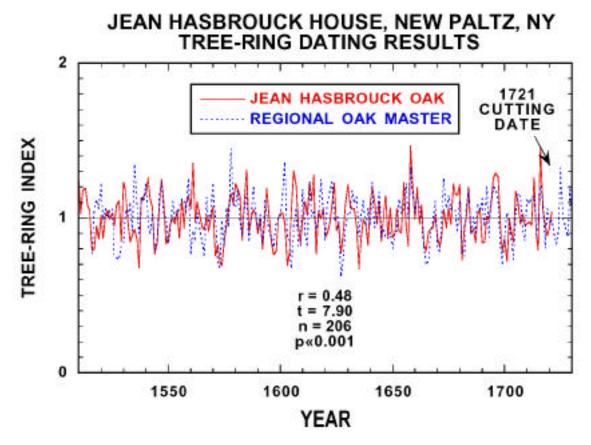


Figure 1. Comparison of the Jean Hasbrouck house historical oak chronology with an regional oak dating master. The two oak series have a correlation that is significant at much less then the 0.001 level, or 1 in 1000 of being wrong. Five other independent regional oak dating masters produced the same 1721 date with a significance <0.001 as well.

SAMPLED OAK TIMBERSIDDESCRIPTIONRADIIRINGSDATINGBARK EDGEJH12CELLAR JOIST, SEE FIG. A1 FOR12081514-1721YESITS EXACT LOCATIONITS EXACT LOCATION11041618-1721YESJH14CELLAR JOIST, SEE FIG. A1 FOR11041618-1721YESITS EXACT LOCATIONITS EXACT LOCATION152NO DATEYESJH15CELLAR JOIST, SEE FIG. A1 FOR11691740-1831YESJH16CELLAR JOIST, SEE FIG. A1 FOR11781544-1721YESJH17CELLAR JOIST, SEE FIG. A1 FOR11781544-1721YESJH18CELLAR FI REPLACE LENTIL, SEE12291449-1677SAPWOODJH19CELLAR JOIST, SEE FIG. A1 FOR179NO DATEYESJH19CELLAR JOIST, SEE FIG. A1 FOR11931529-1721YESJH20CELLAR JOIST, SEE FIG. A1 FOR1971625-1721YESJH21CELLAR JOIST, SEE FIG. A1 FOR1971625-1721YESJH30CELLAR JOIST, SEE FIG. A1 FOR177NO DATEYESJH31CELLAR JOIST, SEE FIG. A1 FOR177NO DATEYES </th <th></th> <th>Table 1. OAK TREE-RING DATI</th> <th>NG OF T</th> <th>HE JEAN</th> <th>HASBROUCK</th> <th>HOUSE</th>		Table 1. OAK TREE-RING DATI	NG OF T	HE JEAN	HASBROUCK	HOUSE			
JH12CELLAR JOIST, SEE FIG. A1 FOR ITS EXACT LOCATION12081514-1721YESJH14CELLAR JOIST, SEE FIG. A1 FOR ITS EXACT LOCATION11041618-1721YESJH15CELLAR JOIST, SEE FIG. A1 FOR ITS EXACT LOCATION152NO DATEYESJH16CELLAR JOIST, SEE FIG. A1 FOR ITS EXACT LOCATION11691740-1831YESJH16CELLAR JOIST, SEE FIG. A1 FOR ITS EXACT LOCATION11691740-1831YESJH17CELLAR JOIST, SEE FIG. A1 FOR ITS EXACT LOCATION11781544-1721YESJH18CELLAR FIREPLACE LENTIL, SEE FIG. A1 FOR ITS EXACT LOCATION179NO DATEYESJH19CELLAR JOIST, SEE FIG. A1 FOR ITS EXACT LOCATION179NO DATEYESJH20CELLAR JOIST, SEE FIG. A1 FOR ITS EXACT LOCATION11931529-1721YESJH21CELLAR JOIST, SEE FIG. A1 FOR ITS EXACT LOCATION1971625-1721YESJH30CELLAR JOIST, SEE FIG. A1 FOR ITS EXACT LOCATION177NO DATEYESJH30CELLAR JOIST, SEE FIG. A1 FOR ITS EXACT LOCATION177NO DATEYESJH31CELLAR JOIST, SEE FIG. A1 FOR ITS EXACT LOCATION177NO DATEYESJH30CELLAR JOIST, SEE FIG. A1 FOR ITS EXACT LOCATION177NO DATEYESJH40CELLAR JOIST, SEE FIG. A1 FOR ITS EXACT LOCATION161NO DATEYES	SAMPLED OAK TIMBERS								
ITS EXACT LOCATIONITS EXACT LOCATIONJH14CELLAR JOIST, SEE FIG. A1 FOR ITS EXACT LOCATION11041618-1721YESJH15CELLAR JOIST, SEE FIG. A1 FOR ITS EXACT LOCATION152N0 DATEYESJH16CELLAR JOIST, SEE FIG. A1 FOR ITS EXACT LOCATION11691740-1831YESJH17CELLAR JOIST, SEE FIG. A1 FOR ITS EXACT LOCATION11781544-1721YESJH18CELLAR FIREPLACE LENTIL, SEE FIG. A1 FOR ITS EXACT LOCATION11781544-1721YESJH19CELLAR FIREPLACE LENTIL, SEE FIG. A1 FOR ITS EXACT LOCATION179N0 DATEYESJH20CELLAR JOIST, SEE FIG. A1 FOR ITS EXACT LOCATION11931529-1721YESJH21CELLAR JOIST, SEE FIG. A1 FOR ITS EXACT LOCATION1971625-1721YESJH30CELLAR JOIST, SEE FIG. A1 FOR ITS EXACT LOCATION171N0 DATEYESJH31CELLAR JOIST, SEE FIG. A1 FOR ITS EXACT LOCATION177N0 DATEYESJH30CELLAR JOIST, SEE FIG. A1 FOR ITS EXACT LOCATION177N0 DATEYESJH31CELLAR JOIST, SEE FIG. A1 FOR ITS EXACT LOCATION177N0 DATEYESJH40CELLAR JOIST, SEE FIG. A1 FOR ITS EXACT LOCATION161N0 DATEYES	ID	DESCRI PTI ON	RADI I	RINGS	DATI NG	BARK EDGE			
JH14CELLAR JOIST, SEE FIG. A1 FOR ITS EXACT LOCATION11041618-1721YESJH15CELLAR JOIST, SEE FIG. A1 FOR ITS EXACT LOCATION152N0 DATEYESJH16CELLAR JOIST, SEE FIG. A1 FOR ITS EXACT LOCATION11691740-1831YESJH17CELLAR JOIST, SEE FIG. A1 FOR ITS EXACT LOCATION11781544-1721YESJH17CELLAR JOIST, SEE FIG. A1 FOR ITS EXACT LOCATION11781544-1721YESJH18CELLAR FIREPLACE LENTIL, SEE FIG. A1 FOR ITS EXACT LOCATION12291449-1677SAPWOODJH19CELLAR JOIST, SEE FIG. A1 FOR ITS EXACT LOCATION179N0 DATEYESJH20CELLAR JOIST, SEE FIG. A1 FOR ITS EXACT LOCATION11931529-1721YESJH21CELLAR JOIST, SEE FIG. A1 FOR ITS EXACT LOCATION1971625-1721YESJH30CELLAR JOIST, SEE FIG. A1 FOR ITS EXACT LOCATION171N0 DATEYESJH31CELLAR JOIST, SEE FIG. A1 FOR ITS EXACT LOCATION177N0 DATEYESJH31CELLAR JOIST, SEE FIG. A1 FOR ITS EXACT LOCATION177N0 DATEYESJH40CELLAR JOIST, SEE FIG. A1 FOR ITS EXACT LOCATION161N0 DATEYES	JH12	CELLAR JOIST, SEE FIG. A1 FOR	1	208	1514-1721	YES			
Internal of the formed and the fore		ITS EXACT LOCATION							
JH15CELLAR JOIST, SEE FIG. A1 FOR ITS EXACT LOCATION152NO DATEYESJH16CELLAR JOIST, SEE FIG. A1 FOR ITS EXACT LOCATION11691740-1831YESJH17CELLAR JOIST, SEE FIG. A1 FOR ITS EXACT LOCATION11781544-1721YESJH18CELLAR FIREPLACE LENTIL, SEE FIG. A1 FOR ITS EXACT LOCATION179NO DATEYESJH19CELLAR JOIST, SEE FIG. A1 FOR ITS EXACT LOCATION179NO DATEYESJH20CELLAR JOIST, SEE FIG. A1 FOR ITS EXACT LOCATION11931529-1721YESJH21CELLAR JOIST, SEE FIG. A1 FOR ITS EXACT LOCATION1971625-1721YESJH30CELLAR JOIST, SEE FIG. A1 FOR ITS EXACT LOCATION171NO DATEYESJH31CELLAR JOIST, SEE FIG. A1 FOR ITS EXACT LOCATION177NO DATEYESJH40CELLAR JOIST, SEE FIG. A1 FOR ITS EXACT LOCATION161NO DATEYES	JH14	CELLAR JOIST, SEE FIG. A1 FOR	1	104	1618-1721	YES			
ITS EXACT LOCATIONITS EXACT LOCATIONITS EXACT LOCATIONJH16CELLAR JOIST, SEE FIG. A1 FOR ITS EXACT LOCATION11691740-1831YESJH17CELLAR JOIST, SEE FIG. A1 FOR ITS EXACT LOCATION11781544-1721YESJH18CELLAR FIREPLACE LENTIL, SEE FIG. A1 FOR ITS EXACT LOCATION12291449-1677SAPWOODJH19CELLAR JOIST, SEE FIG. A1 FOR ITS EXACT LOCATION179NO DATEYESJH20CELLAR JOIST, SEE FIG. A1 FOR ITS EXACT LOCATION11931529-1721YESJH21CELLAR JOIST, SEE FIG. A1 FOR ITS EXACT LOCATION1971625-1721YESJH30CELLAR JOIST, SEE FIG. A1 FOR ITS EXACT LOCATION171NO DATEYESJH31CELLAR JOIST, SEE FIG. A1 FOR ITS EXACT LOCATION177NO DATEYESJH40CELLAR JOIST, SEE FIG. A1 FOR ITS EXACT LOCATION161NO DATEYES		ITS EXACT LOCATION							
JH16CELLAR JOIST, SEE FIG. A1 FOR ITS EXACT LOCATION11691740-1831YESJH17CELLAR JOIST, SEE FIG. A1 FOR ITS EXACT LOCATION11781544-1721YESJH18CELLAR FIREPLACE LENTIL, SEE FIG. A1 FOR ITS EXACT LOCATION12291449-1677SAPWOODJH19CELLAR JOIST, SEE FIG. A1 FOR ITS EXACT LOCATION179N0 DATE ITSYESJH20CELLAR JOIST, SEE FIG. A1 FOR ITS EXACT LOCATION11931529-1721 ITSYESJH21CELLAR JOIST, SEE FIG. A1 FOR ITS EXACT LOCATION1971625-1721 ITSYESJH30CELLAR JOIST, SEE FIG. A1 FOR ITS EXACT LOCATION171N0 DATE ITSYESJH31CELLAR JOIST, SEE FIG. A1 FOR ITS EXACT LOCATION177N0 DATE ITSYESJH31CELLAR JOIST, SEE FIG. A1 FOR ITS EXACT LOCATION177N0 DATE ITSYESJH31CELLAR JOIST, SEE FIG. A1 FOR ITS EXACT LOCATION177N0 DATE ITSYESJH40CELLAR JOIST, SEE FIG. A1 FOR ITS EXACT LOCATION161N0 DATE ITSYES	JH15	CELLAR JOIST, SEE FIG. A1 FOR	1	52	NO DATE	YES			
ITS EXACT LOCATIONIIIIJH17CELLAR JOIST, SEE FIG. A1 FOR ITS EXACT LOCATION11781544-1721YESJH18CELLAR FIREPLACE LENTIL, SEE FIG. A1 FOR ITS EXACT LOCATION12291449-1677SAPWOODJH19CELLAR JOIST, SEE FIG. A1 FOR ITS EXACT LOCATION179NO DATEYESJH20CELLAR JOIST, SEE FIG. A1 FOR ITS EXACT LOCATION11931529-1721YESJH21CELLAR JOIST, SEE FIG. A1 FOR ITS EXACT LOCATION1971625-1721YESJH30CELLAR JOIST, SEE FIG. A1 FOR ITS EXACT LOCATION171NO DATEYESJH31CELLAR JOIST, SEE FIG. A1 FOR ITS EXACT LOCATION177NO DATEYESJH31CELLAR JOIST, SEE FIG. A1 FOR ITS EXACT LOCATION161NO DATEYES		ITS EXACT LOCATION			-				
JH17CELLAR JOIST, SEE FIG. A1 FOR ITS EXACT LOCATION11781544-1721YESJH18CELLAR FIREPLACE LENTIL, SEE FIG. A1 FOR ITS EXACT LOCATION12291449-1677SAPWOODJH19CELLAR JOIST, SEE FIG. A1 FOR ITS EXACT LOCATION179N0 DATEYESJH20CELLAR JOIST, SEE FIG. A1 FOR ITS EXACT LOCATION11931529-1721YESJH21CELLAR JOIST, SEE FIG. A1 FOR ITS EXACT LOCATION1971625-1721YESJH30CELLAR JOIST, SEE FIG. A1 FOR ITS EXACT LOCATION171N0 DATEYESJH31CELLAR JOIST, SEE FIG. A1 FOR ITS EXACT LOCATION177N0 DATEYESJH40CELLAR JOIST, SEE FIG. A1 FOR ITS EXACT LOCATION161N0 DATEYES	JH16	,	1	169	1740-1831	YES			
ITS EXACT LOCATIONITS EXACT LOCATIONITS EXACT LOCATIONJH18CELLAR FI REPLACE LENTIL, SEE12291449-1677SAPWOODJH19CELLAR JOIST, SEE FIG. A1 FOR179NO DATEYESITS EXACT LOCATIONITS EXACT LOCATION11931529-1721YESJH20CELLAR JOIST, SEE FIG. A1 FOR11931529-1721YESITS EXACT LOCATIONITS EXACT LOCATION1971625-1721YESJH21CELLAR JOIST, SEE FIG. A1 FOR1971625-1721YESITS EXACT LOCATIONITS EXACT LOCATIONITS EXACT LOCATION171NO DATEYESJH30CELLAR JOIST, SEE FIG. A1 FOR177NO DATEYESYESITS EXACT LOCATIONITS EXACT LOCATIONITS EXACT LOCATION177NO DATEYESJH31CELLAR JOIST, SEE FIG. A1 FOR161NO DATEYESJH40CELLAR JOIST, SEE FIG. A1 FOR161NO DATEYES									
JH18CELLAR FIREPLACE LENTIL, SEE FIG. A1 FOR ITS EXACT LOCATION12291449-1677SAPWOODJH19CELLAR JOI ST, SEE FIG. A1 FOR ITS EXACT LOCATION179N0 DATEYESJH20CELLAR JOI ST, SEE FIG. A1 FOR ITS EXACT LOCATION11931529-1721YESJH21CELLAR JOI ST, SEE FIG. A1 FOR ITS EXACT LOCATION1971625-1721YESJH30CELLAR JOI ST, SEE FIG. A1 FOR ITS EXACT LOCATION171N0 DATEYESJH31CELLAR JOI ST, SEE FIG. A1 FOR ITS EXACT LOCATION177N0 DATEYESJH31CELLAR JOI ST, SEE FIG. A1 FOR ITS EXACT LOCATION161N0 DATEYESJH40CELLAR JOI ST, SEE FIG. A1 FOR ITS EXACT LOCATION161N0 DATEYES	JH17	,	1	178	1544-1721	YES			
FIG. A1 FOR ITS EXACT LOCATIONInterferenceJH19CELLAR JOIST, SEE FIG. A1 FOR ITS EXACT LOCATION179NO DATEYESJH20CELLAR JOIST, SEE FIG. A1 FOR ITS EXACT LOCATION11931529-1721YESJH21CELLAR JOIST, SEE FIG. A1 FOR ITS EXACT LOCATION1971625-1721YESJH30CELLAR JOIST, SEE FIG. A1 FOR ITS EXACT LOCATION171NO DATEYESJH31CELLAR JOIST, SEE FIG. A1 FOR ITS EXACT LOCATION177NO DATEYESJH31CELLAR JOIST, SEE FIG. A1 FOR ITS EXACT LOCATION161NO DATEYESJH40CELLAR JOIST, SEE FIG. A1 FOR ITS EXACT LOCATION161NO DATEYES									
JH19CELLAR JOIST, SEE FIG. A1 FOR ITS EXACT LOCATION179N0 DATEYESJH20CELLAR JOIST, SEE FIG. A1 FOR ITS EXACT LOCATION11931529-1721YESJH21CELLAR JOIST, SEE FIG. A1 FOR ITS EXACT LOCATION1971625-1721YESJH30CELLAR JOIST, SEE FIG. A1 FOR ITS EXACT LOCATION171N0 DATEYESJH31CELLAR JOIST, SEE FIG. A1 FOR ITS EXACT LOCATION177N0 DATEYESJH31CELLAR JOIST, SEE FIG. A1 FOR ITS EXACT LOCATION161N0 DATEYESJH40CELLAR JOIST, SEE FIG. A1 FOR ITS EXACT LOCATION161N0 DATEYES	JH18		1	229	1449-1677	SAPWOOD			
ITS EXACT LOCATIONITS EXACT LOCATIONITS EXACT LOCATIONJH20CELLAR JOIST, SEE FIG. A1 FOR ITS EXACT LOCATION11931529-1721YESJH21CELLAR JOIST, SEE FIG. A1 FOR ITS EXACT LOCATION1971625-1721YESJH30CELLAR JOIST, SEE FIG. A1 FOR ITS EXACT LOCATION171NO DATEYESJH31CELLAR JOIST, SEE FIG. A1 FOR ITS EXACT LOCATION177NO DATEYESJH31CELLAR JOIST, SEE FIG. A1 FOR ITS EXACT LOCATION161NO DATEYESJH40CELLAR JOIST, SEE FIG. A1 FOR ITS EXACT LOCATION161NO DATEYES									
JH20CELLAR JOIST, SEE FIG. A1 FOR ITS EXACT LOCATION11931529-1721YESJH21CELLAR JOIST, SEE FIG. A1 FOR ITS EXACT LOCATION1971625-1721YESJH30CELLAR JOIST, SEE FIG. A1 FOR ITS EXACT LOCATION171NO DATEYESJH31CELLAR JOIST, SEE FIG. A1 FOR ITS EXACT LOCATION177NO DATEYESJH31CELLAR JOIST, SEE FIG. A1 FOR ITS EXACT LOCATION161NO DATEYESJH40CELLAR JOIST, SEE FIG. A1 FOR ITS EXACT LOCATION161NO DATEYES	JH19	,	1	79	NO DATE	YES			
ITS EXACT LOCATIONITS EXACT LOCATIONJH21CELLAR JOIST, SEE FIG. A1 FOR ITS EXACT LOCATION1971625-1721YESJH30CELLAR JOIST, SEE FIG. A1 FOR ITS EXACT LOCATION171NO DATE VESYESJH31CELLAR JOIST, SEE FIG. A1 FOR ITS EXACT LOCATION177NO DATE VESYESJH40CELLAR JOIST, SEE FIG. A1 FOR ITS EXACT LOCATION161NO DATE VESYES									
JH21CELLAR JOIST, SEE FIG. A1 FOR ITS EXACT LOCATION1971625-1721YESJH30CELLAR JOIST, SEE FIG. A1 FOR ITS EXACT LOCATION171NO DATEYESJH31CELLAR JOIST, SEE FIG. A1 FOR ITS EXACT LOCATION177NO DATEYESJH40CELLAR JOIST, SEE FIG. A1 FOR ITS EXACT LOCATION161NO DATEYES	JH20		1	193	1529-1721	YES			
ITS EXACT LOCATIONITS EXACT LOCATIONJH30CELLAR JOIST, SEE FIG. A1 FOR ITS EXACT LOCATION171NO DATEYESJH31CELLAR JOIST, SEE FIG. A1 FOR ITS EXACT LOCATION177NO DATEYESJH40CELLAR JOIST, SEE FIG. A1 FOR ITS EXACT LOCATION161NO DATEYES						1770			
JH30CELLAR JOIST, SEE FIG. A1 FOR ITS EXACT LOCATION171NO DATEYESJH31CELLAR JOIST, SEE FIG. A1 FOR ITS EXACT LOCATION177NO DATEYESJH40CELLAR JOIST, SEE FIG. A1 FOR ITS EXACT LOCATION161NO DATEYES	JH21	,	1	97	1625-1721	YES			
ITS EXACT LOCATION ITS EXACT LOCATION JH31 CELLAR JOIST, SEE FIG. A1 FOR ITS EXACT LOCATION 1 77 NO DATE YES JH40 CELLAR JOIST, SEE FIG. A1 FOR ITS EXACT LOCATION 1 61 NO DATE YES	THOO		1	~1	NO DATE	VEC			
JH31CELLAR JOIST, SEE FIG. A1 FOR ITS EXACT LOCATION177NO DATEYESJH40CELLAR JOIST, SEE FIG. A1 FOR ITS EXACT LOCATION161NO DATEYES	JH30		1	/1	NO DATE	YES			
ITS EXACT LOCATION JH40 CELLAR JOIST, SEE FIG. A1 FOR 1 61 NO DATE YES ITS EXACT LOCATION	THO 1		1	77	NO DATE	VEC			
JH40 CELLAR JOIST, SEE FIG. A1 FOR ITS EXACT LOCATION 1 61 NO DATE YES	JH31	,	1	//	NU DATE	IES			
ITS EXACT LOCATION	11140		1	61	NO DATE	VEC			
	J I 40	,	1	01	NU DATE	IES			
	IH41		1		CHESTNUT	SAPWOOD			
SEE FIG. A1 FOR ITS LOCATION NO DATE	51141		1			SAI WOOD			

Т	able 2. PINE TREE-RING DAT	ING OF T	THE JEAN	HASBROUCK	HOUSE
	SAMPLED PINE TIMBERS (ALL "DAT	TES" ARE	RELATIVE*)	
ID	DESCRI PTI ON	RADI I	RINGS	DATING	BARK EDGE
JH01	ATTIC RAFTER, SEE FIG. A2 FOR	1	101	898-998*	YES
	ITS EXACT LOCATION				
JH02	ATTIC RAFTER, SEE FIG. A2 FOR	1	65	935-999*	YES
	ITS EXACT LOCATION				
JH03	ATTIC RAFTER, SEE FIG. A2 FOR	1	60	NO CROSS-	YES
	ITS EXACT LOCATION			DATE	
JH04	ATTIC RAFTER, SEE FIG. A2 FOR	1	44	NO CROSS-	YES
	ITS EXACT LOCATION			DATE	
JH05	ATTIC RAFTER, SEE FIG. A2 FOR	1	54	945-998*	YES
	ITS EXACT LOCATION				
JH06	ATTIC WEST WALL PLATE, SEE FIG.	1	173	827-999*	YES
	A2 FOR ITS EXACT LOCATION				
JH07	ATTIC RAFTER, SEE FIG. A2 FOR	1	48	NO CROSS-	YES
	ITS EXACT LOCATION			DATE	
JH08	ATTIC RAFTER, SEE FIG. A2 FOR	1	83	NO CROSS-	YES
****	ITS EXACT LOCATION		10	DATE	
JH09	ATTIC RAFTER, SEE FIG. A2 FOR	1	49	NO CROSS-	YES
1114.0	ITS EXACT LOCATION			DATE	VEG
JH10	ATTIC RAFTER, SEE FIG. A2 FOR	1	73	NO CROSS-	YES
TTT 4 4	ITS EXACT LOCATION	1	~~	DATE	VEO
JH11	ATTIC RAFTER, SEE FIG. A2 FOR	1	57	942-998*	YES
III 1 O	ITS EXACT LOCATION	1	477	050.000	VEC
JH13	ATTIC RAFTER, SEE FIG. A2 FOR	1	47	952-998	YES
JH22	ITS EXACT LOCATION ATTIC EAST WALL PLATE, SEE FIG.	1	129	871-999	YES
JILL	ATTIC EAST WALL FLATE, SEE FIG. A2 FOR ITS EXACT LOCATION	1	129	071-999	IES
JH23	ATTIC EAST RAFTER, SEE FIG. A2	1	68	NO CROSS-	YES
JILLO	FOR ITS EXACT LOCATION	1	00	DATE	TE5
JH33	GROUND FLOOR LEVEL, SEE FIG. A3	1	120	878-997	YES(?)
51100	FOR ITS EXACT LOCATION	1	120	010 001	SAPWOOD
JH34	GROUND FLOOR LEVEL, SEE FIG. A3	1	159	840-998	YES(?)
	FOR ITS EXACT LOCATION	-	100	510 000	SAPWOOD
JH35	GROUND FLOOR LEVEL, SEE FIG. A3	1	149	847-995	YES(?)
	FOR ITS EXACT LOCATION		-		SAPWOOD

Appendix

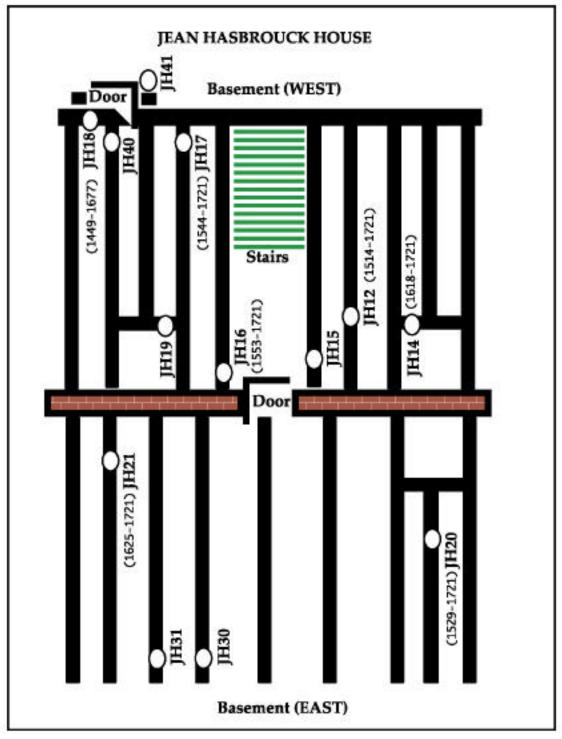


Figure A1. The sampling locations of the oak timbers in the basement of the Jean Hasbrouck house in New Paltz, New York. Dates are included for those timbers that were successfully dated using tree-ring analysis.

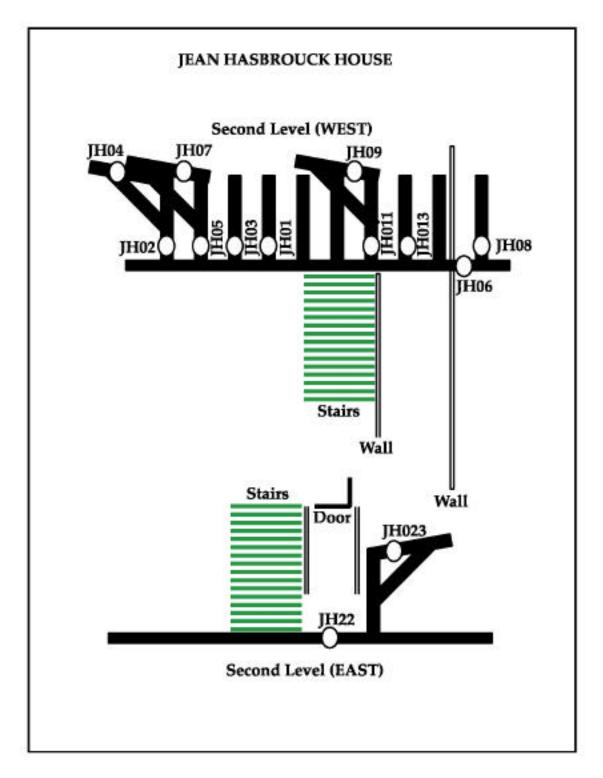


Figure A2. The sampling locations of the pine timbers in the east and west attics of the Jean Hasbrouck house in New Paltz, New York.

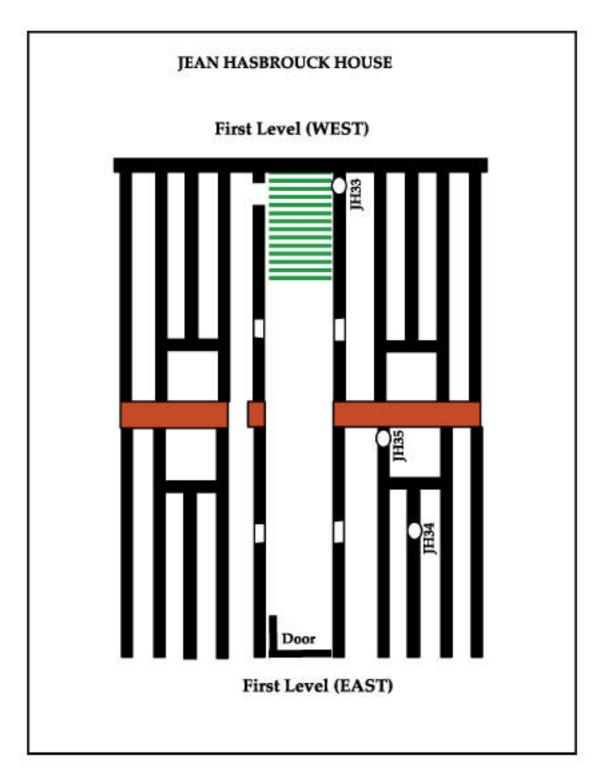


Figure A3. The sampling locations of the pine timbers on the ground floor (first level) of the Jean Hasbrouck house, New Paltz, New York.

References

- Baillie, M.G.L. 1982. *Tree-Ring Dating and Archaeology*. Croom Helm, London and Canberra. 274 pp.
- Cook, E.R. and L. Kariukstis, eds. 1990. *Methods of Dendrochronology: Applications in the Environmental Sciences*. Kulwer, The Netherlands.
- Douglass, A.E. 1909. Weather cycles in the growth of big trees. *Monthly Weather Review* 37(5): 225-237.
- Douglass, A.E. 1920. Evidence of climate effects in the annual rings of trees. *Ecology* 1(1):24-32.
- Douglass, A.E. 1928. Climate and trees. Nature Magazine 12:51-53.
- Douglass, A.E. 1921. Dating our prehistoric ruins: how growth rings in trees aid in the establishing the relative ages of the ruined pueblos of the southwest. *Natural History* 21(1):27-30.
- Douglass, A.E. 1929. The secret of the southwest solved by talkative tree-rings. *National Geographic Magazine* 56(6):736-770.
- Eckstein, D. 1978. Dendrochronological dating of the medieval settlement of Haithabu (Hedeby). In: *Dendrochronology in Europe*, (J. Fletcher, ed.) British Archaeological Reports International Series 51: 267-274
- Eckstein, D. 1984. *Dendrochronological Dating (Handbooks for Archaeologists, 2).* Strasbourg, European Science Foundation.
- Edwards, M.R. 1982. Dating historic buildings in lower Maryland through dendrochronology. In: *Perspectives in Vernacular Architecture*. Vernacular Architecture Forum.
- Fritts, H.C. 1976. *Tree Rings and Climate.* Academic Press, New York. 567 pp.
- Heikkenen, H.J. and M.R. Edwards. 1983. The years of construction and alteration of two buildings, as derived by the key-year dendrochronology technique. In: *Conservation of Wooden Monuments.*, (R.O. Byrne, J. Lemire, J. Oberlander, G. Sussman and M. Weaver eds.) ICOMOS Canada and the Heritage Foundation, Ottawa: 173-185.
- Holmes, R.L. 1983. Computer assisted quality control in tree-ring dating and measurement. *Tree-Ring Bulletin* 43:69-78.
- Krusic, P.J. and E.R. Cook. 2001. The Development of Standard Tree-Ring Chronologies for Dating Historic Structures in Eastern Massachuesetts: Completion Report. Great Bay Tree-Ring Laboratory, May 2001, unpublished report.
- Stahle, D.W. and D. Wolfman. 1985. The potential for archaeological tree-ring dating in eastern North America. *Advances in Archaeological Method and Theory* 8: 279-302.
- Stokes, M.A. and T.L. Smiley. 1968. *An Introduction to Tree-Ring Dating*. University of Chicago Press, Chicago 110 pp.